Relying on Safe Distance to Achieve Strong Partitionable Group Membership in Ad Hoc Networks

Qingfeng Huang, Christine Julien, Gruia-Catalin Roman

Department of Computer Science Washington University St. Louis, MO 63130 {qingfeng,julien,roman}@cs.wustl.edu

ABSTRACT

The design of ad hoc mobile applications often requires the availability of a consistent view of the application state among the participating hosts. Such views are important because they simplify both the programming and verification tasks. We argue that preventing the occurrence of unannounced disconnection is essential to constructing and maintaining a consistent view in the ad hoc mobile environment. In this light, we provide the specification for a partitionable group membership service supporting ad hoc mobile applications and propose a protocol for implementing the service. A unique property of this partitionable group membership is that messages sent between group members are guaranteed to be delivered successfully, given appropriate system assumptions. This property is preserved over time despite movement and frequent disconnections. The protocol splits and merges groups and maintains a logical connectivity graph based on a notion of safe-distance. An implementation of the protocol in Java is available for testing. The implementation is used to implement LIME¹, a middleware for mobility that supports transparent sharing of data in both wired and ad hoc wireless environments.

Keywords

Mobility, ad hoc network, group membership, consistency.

1 INTRODUCTION

Group membership has been an important problem in the area of fault-tolerant distributed computing and has been the subject of extensive investigation [9, 1, 6, 21, 2, 16, 19, 23, 20, 5, 8]. Solving the problem requires the provision of a protocol/service that establishes and maintains some kind of agreement over time among participating processes/servers about who is currently in the group, despite the presence of failures in the corresponding distributed system. Such a group membership service simplifies the development of many faulttolerant distributed applications [9] and is widely used for supporting reliable group communications.

We encountered a group membership problem in our attempt to support group computation in ad hoc mobile environments. Peer-to-peer or group cooperation are common scenarios for ad hoc mobile applications. When two or more mobile hosts come together to form a group working on the same problem, it is sometimes essential for all of them to have the same view of the joint computation state when they start working or when some of the members leave the group. One important piece of group state information is membership in the group, i.e., who is and who is not in the working group. To see why the same view about membership and the order of membership changes are important, consider a computation scenario that involves four hosts, H_a, H_b, Hc , and H_d . Initially H_a and H_b form a group; they agree that if H_c joins the group, they will execute protocol C; if H_d joins the group, they will execute protocol D; if H_c and H_d join at the same time, they will execute protocol CD. If H_a and H_b do not observe the same order of joins by H_c and H_d , (e.g., H_a observes H_c joining first, and H_b observes H_d joining first) then the group will result in a protocol execution confusion: H_a will execute protocol C while H_b will execute protocol D. The importance of agreeing on the same view about membership state introduces the need for group membership services, which maintain a consistent view about the membership among group members.

The group membership problem we encountered is new in the sense that it has special requirements that are different from all previously studied ones. It not only requires availability/progress in the presence of network partitions, as most partitionable group membership services do, but also requires consistency when partition occurs, which none of the previous partitionable group membership services support [17, 4, 3, 2, 15, 14, 13, 23], as far as we know. The reason why the previous partitionable group membership services do not support consistency in the presence of partition is fundamental. Because the assumed system model is asynchronous and distributed, agreement/consensus is impossible [18, 7]. Furthermore, network partition in a fixed network is usually infrequent and short-lived. This makes manual checking a viable option to solve any inconsistencies that might occur during network partition. Yet in our case, we emphasize the consistency requirement because network partition is a frequent event in ad hoc mobile environments and the cost of "short-term" inconsistency can be very high in mobile computation scenarios. Mobile hosts interact over wide spaces, and inconsistency can propagate indefinitely and cause irreparable damage in mission critical applications. Similar strict consistency has been considered by Cristian [12] for the primary group membership problem in timed-asynchronous systems, but has not been investigated for the partitionable group membership problem.

The goal of our group membership service is not only to create a consistent view of group membership among participants, but also to help users and application programmers avoid the complexities introduced by potential data inconsistencies caused by mobility-induced link failures. Mobility-induced link failures refer to the communication failures caused by mobile units moving out of each other's communication range. The key characteristic of a mobility-induced link failure is that it is unrecoverable and more damaging than link failures in fixed networks. For instance, a message sent while a physical network partition is taking place can be in a dubious state of delivery. That is, one side (sender/receiver) thinks it is "delivered", and the other side (receiver/sender) thinks it is not. To make matters worse, no mechanism exists for either party to disambiguate this situation. The link failures occurring in fixed networks are usually recoverable, in the sense that the communicating peers can always use an acknowledgement-retransmission-based protocol like TCP to ensure a link failure is transient, because in a fixed network any failed link will "eventually come back". The unrecoverbility of mobility-induced link failure can result in permanent data inconsistency and poses a great challenge to mobile application programmers. Our group membership service tries to help programmers in this matter by guaranteeing that the communication between group members will not suffer from mobility-induced failure.

The strong requirements of the new group membership service make it impossible to implement in asynchronous systems. In order to make this strong group membership problem solvable, we introduce a certain level of synchrony into our system model. We assume communication service is reliable in each physical network partition and has a bounded message delivery time t_d within the partition. Yet, this alone doesn't solve the problem. As we mentioned earlier, a message sent at time $t < t_d$ before a physical network partition takes place can be in a dubious state of delivery. We introduce a key concept called *safe distance* to solve the problem by preventing a group-related message delivery to fall into the region/duration of network instability caused by the partitioning process. We rely on location information to decide when a host within communication range is admitted to or eliminated from a group. The policy is conservative in nature in order to ensure that the changes in group membership appear to be atomic, i.e., are serializable transactions. The algorithm accommodates both the merging of groups and the partition of one group into multiple disjoint groups.

We have implemented a version of the strong partitionable group membership protocol in Java. It supports LIME, a middleware for rapid development of mobile applications. The implementation works properly if the system assumptions of the protocol are met. The validity of the system assumptions and how they might be implemented are discussed later in the paper.

In the next section, we formally specify the system requirements and the definition of the group membership service. In section 3, we introduce the concept of safe distance and present our solution strategy for the group membership problem. Section 4 describes an implementation of our protocol. Section 5 analyzes the relationships between safe distance, network delay, and mobile host speed. Discussions and conclusions appear in Sections 6 and 7, respectively.

2 PROBLEM DEFINITION

Our ultimate goal is to provide application developers with the ability to maintain a consistent global data structure in a setting in which mobile hosts come and go as they please and engage in reliable transient collaborative activities. Applications that require this level of consistency are not common today, but with the advent of wireless communication, the situation is expected to change dramatically. Any situation that demands (for legal or technical reasons) the presence of two or more specific entities to carry out a task may impose the need for a consistent membership view, as seen from the example in the previous section. One can envision the futuristic notion of an electronic witness to a contractual transaction or the circumstance in which routine maintenance of commercial aircraft requires secure logging in the presence of an FAA inspector carrying an authorized electronic badge.

In this context, the group membership service needs to provide an accurate snapshot of the membership view all the time and a message entrusted in a view shall be guaranteed to be delivered to members in that view, despite motion and motion-induced disconnections. This property makes the group membership service useful for many mobile applications. Next we seek to formally define the group membership problem.

Membership Specification

The group membership service can be specified by defining its local state variables and the safety and progress properties that it satisfies. We use terminology and notation similar to that of Cristian [11] to specify the properties. Let P be the set of all hosts that exist over time. We assume each host has a unique identifier denoted by i and drawn from the integer set Z^+ , and all groups that exist over time have identifiers drawn from a partially ordered set G. Each host in P maintains the following two state variables: g and π . g is the group identifier, and π is a subset of P. π is also called the membership view of P, or "view" for short. Let $T = [0, \infty)$ be the range of time. Two functions are introduced to simplify the phrasing of the specification:

$$group: P \times T \longrightarrow G$$
$$mem: P \times T \longrightarrow 2^{P}$$

group(p,t) yields the group identifier for host p at local time t; mem(p,t) yields p's local view of the membership π at time t. We call a group g if its identifier is g. We call g' a successor of group g if there exists a member p of g such that the next group p joins after leaving g is g'. Like in [11], succ(g,p) is used to denote the successor of group g relative to host p; pred(g,p) is used to to denote the predecessor of group g relative to p. Given these terms, the group membership service is specified in the following manner:

- Self inclusion: a host is always a part of its membership view, i.e., $p \in mem(p, t)^{-2}$
- Local monotonicity: group identifiers installed on each host are in increasing order, i.e., pred(g, p) < g < succ(g, p).
- Initial membership view: a host always installs itself as the only member in its view when it starts, i.e., $mem(p, t_{init}) = \{p\}.$
- Membership Agreement: If hosts p and q have the same group id, then they have the same views, i.e., $group(p,t_p) = group(q,t_q) \Rightarrow mem(p,t_p) = mem(q,t_q)$.
- Membership change justification: The successor of group g w.r.t p is either a proper superset or a proper subset of the group g.

 $^2\mathrm{To}$ simplify notation, we assume unrestricted variables are universally quantified

- Same view message delivery: If host p sends a message m_{pq} to host q at time t, and q is in mem(p, t), then m_{pq} is guaranteed to be delivered to q at time t', and mem(q, t') = mem(p, t).
- *Conditional eventual integration:* If two groups satisfy the merging criteria and do so for long enough, they will merge into one group.
- Conditional group split: A group splits only if it is necessary, i.e., when a split condition is met.

The first two safety requirements are common to most partitionable group membership specifications [15, 16, 17, 5, 8]. Our initial membership property differs from most of those in the literature [15, 16, 17, 5, 8] and is relatively unique, catering to the reality of ad hoc mobile environments: a mobile host may start up with no knowledge of other hosts in the world. The membership change justification is introduced to ensure some continuity in view change properties.³

The same view message delivery guarantee is introduced to add more predictability to the group membership service for some applications. With this unique property, application developers using the service are assured that message delivery is reliable within the scope of the view. In other words, within the membership view, programmers no longer need to worry about the complexity of potential inconsistency caused by message loss due to mobility.

The conditional eventual integration and the conditional group split are introduced to avoid the classical problem of "capricious split" [15]. Without requiring eventual integration, a group membership implementation can simply not perform any merging of groups and still satisfy the specification by keeping all the groups singletons. The merging and split criteria in general are application dependent. In this paper, we try to use weakest merging and split criteria. The merging criterion is weakest in the sense that it only requires the group membership properties to be satisfied for the new group. The split criteria is weakest in the sense that the group splits only if the group membership property cannot be guaranteed without doing so. No other condition outside of the membership specification is forced.

System Model

Our system model assumes that there are no host crash failures and no omission/performance failures caused by network congestion. The only failure in our system model is the communication failure caused by hosts moving out of each other's communication range. This

 $^{^{3}}$ Note that this requirement is very different from the addition justification and the deletion justification combined in Cristian's work [11].

model is a reasonable starting model for ad hoc mobile systems for two reasons. First, mobility-induced disconnection is much more frequent than host crash failure given current hardware and software technology. Second, a mobile network in theory can always be equipped with enough bandwidth for communications needed by the applications on top of it, such that congestion can be made a rare event compared to the occurrence of partitions.

Our system model also assumes that the underlying communication service is reliable and timely [10], in the sense that a message entrusted to it is guaranteed to be delivered within a time bound t_d if the sender and the recipient are physically connected during that time. By physically connected we mean two hosts are either within each other's communication range or transitively connected through other hosts.

For simplicity, we assume that all hosts have the same communication radii and the communication links are bi-directional. We also assume that we have no knowledge of the mobility patterns of the mobile hosts except that the movement is continuous in space and has some upper bound V_{max} on speed. We purposely choose this extreme case in order to explore the limits imposed on the membership problem by ad hoc mobility. The basic ideas behind our solution strategy are explained in the next section.

3 SOLUTION STRATEGY

Key to our strategy to implement the strong group membership is the notion of *safe distance* among hosts and groups, i.e., the idea that if hosts are "close enough", disconnection is not possible for some time and that if they are "just far enough" there is plenty of time to carry out a configuration change before disconnection occurs. In other words, we define a logical connectivity graph over the physical connectivity such that an edge appears in the logical graph if and only if two hosts represented by corresponding vertices are within *safe distance*. Group membership reflects partitions in the logical connectivity graph. In the remainder of this section we explain the *safe distance* concept and present the discovery and reconfiguration protocols.

Key Concept: Safe Distance

Given two mobile hosts equipped with compatible wireless transmitters of equal range R, we state that the distance between them is a *safe distance* if it does not exceed a threshold r(v, t, t'), defined as the maximum distance at which one can guarantee that any communication task that takes at most t time units can be completed with certainty, assuming the two hosts move randomly at a speed that does not exceed v, and the upper bound for a single atomic configuration change is t'. Clearly, safe distance cannot be defined in absolute terms but must be considered relative to a context having certain mobility and application characteristics. For example, in Figure 1(a) mobile hosts a and b are within communication range (R), i.e., they are able to talk to each other directly. They may want to be in the same group and start coordination or resource sharing immediately. Yet, they cannot do so at this point if they wish to guarantee message delivery within the group. This is because a and b can move out of each other's range immediately after acknowledging membership in the same group, with the result being that messages between them could not be delivered successfully. The problem arises from the mobile nature of the hosts and the asynchronous nature of message passing. Our solution is to require a and b to agree on membership in the same group only when they are "close enough" (Figure 1(b)), i.e., they are at a distance

$$r \le R - 2v * (t + t') \tag{1}$$

In this context, t is the upper bound for network latency (because the consistency requirement is reliable message delivery) and t' is the time needed for a group level operation (merge or split) already in progress to complete. The factor 2v accounts for the worst case movement pattern, i.e., a situation in which a and b are moving in opposite directions at maximum speed. One can readily see that with this restriction, the reliable message delivery between group members is guaranteed because it takes more than t + t' time for the two group members to become physically disconnected, no matter how they move. Within this time any message delivery completes even if a configuration change is in progress.

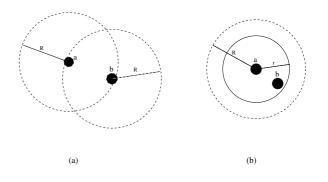


Figure 1: An example of safe distance

We call a group safe if any two members of the group are connected via a path along which all consecutive hosts are at a safe distance. We extend the notion of safe distance from pairs of hosts to pairs of (safe) groups by requiring that at least two hosts, one in each of the two groups, are at a safe distance. While this definition seems to assume that the safe distance is independent of group size, this assumption is generally not true because both simple message delivery and reconfiguration actually depend on the number of hops that messages must traverse en route. Because the time bound on messagepassing depends on the group size, our approach works only when the group size is limited by the nature of the application or is constrained by the reconfiguration protocol.

The concept of safe distance is used to determine when two groups can be merged and when a group must be split in order to maintain the requirements for group membership. To find out whether two groups are within safe distance, one must know the location of all hosts in the region. Since it is too expensive for everyone to keep track of the location of others all the time, we designate a leader for each group to do the job. All hosts in a group constantly report their location to the leader, and the leader keeps the map (Π) of the group, checking constantly to see if the group members are still within safe distance of each other and whether new hosts are present in the region. The map of a group records the spatial location of group members.

Group Discovery Protocol

As defined in the membership specification, each mobile host is given a unique host identifier id, and starts as a singleton group containing itself as the only member.

For a group to merge with another group, it must be able to find out which other groups are present in its vicinity. The discovery protocol carries out this function and serves as a supporting layer for the group membership maintenance protocol, i.e., the reconfiguration protocol. In our discovery protocol, hosts in each group use safe distance as a criteria for finding out who is close enough to be a merge candidate, and they report any positive discoveries to their respective leader. As mentioned previously, every group has an assigned leader. For simplicity, the host with the smallest identifer in a group is chosen as the leader of the group. For convenience, we also choose the host identifier (id) of the leader to serve as the name for its group (*qid*). Note that qid is not the same as the partially ordered group identifier q used in the membership specification. Rather, gid combined with a group change sequence number τ (discussed in more detail later in the paper) yields the partially ordered group identifier q.

Our discovery mechanism requires every host to periodically broadcast a hello message which contains its location information (xy) and its group identifier (gid). When two groups move close, several members of one group may receive hello messages from members of the other group. When a host u receives a hello message, it checks the sender's group identifier and location. If ufinds the sender, say v, to be a member of another group located within safe distance, u passes on the information to its group leader that, in turn, will use it for merge related operations. As all group members are involved in discovery, it is possible for the group leader to receive multiple copies of the same notification regarding the appearance of one host. Duplicates are discarded.

There are several things one can do to reduce discovery costs. First, each host may attach discovery information to its periodic location updates to the leader rather than send them separately. This pushes the discovery information towards the leader almost for free, since the location and new neighbor information represent only a few bytes that fit easily in a single packet. The cost associated with this piggy-backing method is the need for each host to keep a short-term memory (ξ) of newly discovered neighbors. Second, by utilizing neighborhood information already available at the MAC layer, a host may send neighbor greetings only when the MAC layer discovers a new neighbor. This reduces the discovery cost significantly in the case when the network topology changes infrequently. The drawback for this method is its dependence on the implementation of the MAC layer on the specific host supporting the application. We chose not to do so in our prototype. The group discovery protocol allows the group leader to maintain a list of groups which are close enough to be considered for merging. We present the group merging protocol in the next section.

Reconfiguration Protocol

The reconfiguration protocol is the key layer in our group membership service. It seeks to merge groups in contact and to split groups that can no longer stay together. From the information collected in group discovery, a leader may find that there are one or more potential candidate groups in its vicinity suitable for merging. If so, it will initiate merging negotiations with the set (Θ) of candidates. Once an agreement is reached regarding who is to participate and who is responsible for coordinating the merger, all affected hosts receive a formal notification about the configuration change from the coordinator. Furthermore, after a host receives a group change notification, in order to prevent messages sent in one configuration from being processed in a different configuration, it must perform a barrier synchronization. One way of accomplishing this is to flush the messages in transit before doing anything in the new configuration. In addition, the participants need to delay the processing of messages arriving from "future" configurations until the synchronization is completed. Message delaying can be accomplished by tagging each message with a configuration sequence number (τ) . Flushing requires the participating hosts to send extra messages whose arrivals guarantee that no more messages originating from a prior configuration are in transit. The result is an atomic configuration change. Another way

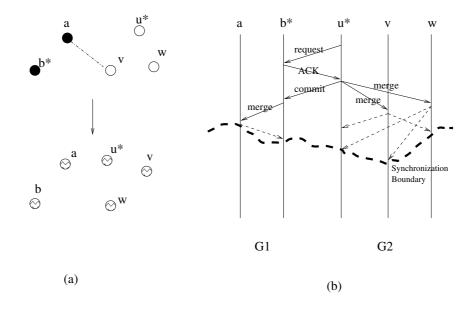


Figure 2: Merging Process

of creating the synchronization boundary is by using a time-out delay, if message delivery has a time bound. Partitioning works in the same way but without any negotiation because it involves only one group at a time. Next, we use several simple examples to illustrate the merging and partition processes.

An example of merging

Figure 2 depicts the merging process between two groups, G1 and G2. G1 contains hosts a and b, the latter being the leader. G2 contains hosts u, v, w, and has u as its leader. Assume u finds G1 to be in its vicinity through the discovery data sent in by v, and G1 is safe for merging. Next, u initiates the merger by sending a *merge-request* message to b, the leader of G1. If willing to participate in the merger, b sends back an acknowledgment (ACK) along with its group membership list and its configuration sequence number; otherwise, it sends back a disagreement message (NACK), which forces u to abort the merger with G1. If u gets back an ACK, as in Figure 2, it generates a new configuration number by adding one to the larger of the current configuration numbers of the two groups. Next, it sends a *merge-commit* to b and a *merge-order* to its own members. Both the merge-commit and mergeorder messages contain the new group membership list, the new configuration number, and the new leader identity. Upon receiving the *merge-commit* message, b sends a merge-order to its own members. A host enters the flushing phase after it gets a *merge-order* message. It sends a *flush-message* to all other members of its original group and stops sending any other messages until it has received all the expected flush-message(s) from its

group members in the old configuration.⁴ After receiving all the expected flush-message(s), a host enters the new configuration and all new messages it sends will have the new configuration number in their headers.⁵ Clearly, hosts may enter the new configuration at different times. It is possible for a host that is still in the old configuration to receive a message from a host that has already reached the new configuration, as shown in Figure 3. In such cases, the recipient must postpone the processing of this "future" message until the new configuration is established, thus pretending that the message is "received" in the new configuration. Otherwise, the consistency requirement that messages must be sent and received in the same configuration would be violated. Obviously, implementation of this requires a host to check each received message for the configuration in which it was sent before it is processed.

It is possible for u and b to initiate the merging at the same time. In this case, a tie-breaking mechanism decides who is to coordinate the merger. We use the idas the tie-breaker. The host with the lower id aborts its merger request when the collision happens. Additional complications may appear when more than two groups are involved. For example, u might have entered a merging process with other groups when it receives b's *merge-request* message, or it may no longer be a leader because of a merge with other groups or due to a parti-

⁴The dashed arrows in Figures 2, 3 and 4 represent flush mes-

⁵While the flush mechanism is a straightforward way to achieve the desired synchronization, it is expensive for large groups. In such cases we can replace it with a time-out mechanism, i.e., every host stops sending messages for the duration of one round trip in the network.

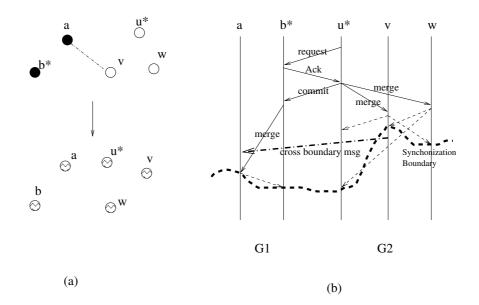
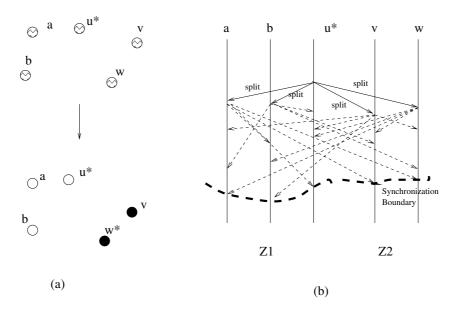
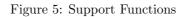


Figure 3: Synchronization and the Configuration Number





Support Functions	
$update(\xi, gid);$	Add <i>gid</i> to the list of newly discovered leaders.
$update(\Theta, \xi');$	Update merge contact list Θ with newly discovered leaders from a member's report.
$update(\Pi, v, xy');$	Update group map Π with group member v's new location, xy' .
$MergeSafe(\Pi, \Pi', P);$	Verify that the merger of Π with Π' is safe, according to policy P.
	P includes safe distance information and the merging status of this group member.
	For example, if a host is in the process of merging, it is not safe to start a merger.
ClearOldChannels();	Clear all group communication channels.
$GeneratePartitions(\Pi, P);$	Generate partitions for Π , subject to policy P.
	This function generates a set of triples of the form $\langle \prod_{new}, \pi_{new}, gid_{new} \rangle$.



tion process. In all such cases, u replies with a NACK.

An example of partitioning

Figure 4 illustrates the partition process. Assume that two subgroups of the group G, Z1 and Z2, are moving away from each other. By constantly checking the locations of its group members, the leader u is able to identify if its group is in a safe spatial configuration, given predefined distance-based safety criteria. Once the leader u deems the configuration to be no longer safe, it immediately issues a *split-order* message to all the group members. A *split-order* contains three pieces of information: (1) the new leader (qid) for the recipient, (2) the new group membership list for the recipient, and (3) the new configuration number, which is the old configuration number incremented by one. u always chooses the host with the lowest *id* in each subgroup to be the new leader for that subgroup. Upon receiving a *split-order* message, a host enters a message flushing phase, similar to the third phase in the merge process. Each host waits until it is sure that all messages sent to it by group members in the previous configuration are received, either by receiving all the expected flush messages or by employing a time-out delay. Each newly assigned leader assumes its leadership role after the synchronization.

The group leader must check its group configuration frequently enough in order to discover any unsafe situation in a timely fashion. As we will see in the analysis section, the threshold for safe distance does depend on the checking frequency, in addition to factors discussed earlier. The example above shows a process in which a group partitions itself into two other groups. In general, a leader might find it necessary to split its group into more than two subgroups in order to preserve the safe distance property. The partition process is the same. Next we explain how the leader determines when the group configuration is not safe and how to split it into safe sub groups.

The split algorithm

To determine if its group configuration is safe, the leader maintains a logical connectivity graph. In the logical connectivity graph, two nodes have an edge of weight one between them if the physical distance between them is less than a partition safe distance (d_p) and no edge between them otherwise. Whenever a new location is reported, the graph is updated by recomputing all the edges to the reporting node. This takes O(N) steps per update, where N is the number of nodes in the group. Given the logical connectivity graph, the depth first search (DFS) algorithm can be used by the leader to determine connected clusters in O(N) steps. So the total time complexity for our splitting algorithm is linear. Figure 6 summarizes the state variables a node needs to keep for the execution of the protocol. Figure 5 shows the support functions used in the protocol presentation that follows. A brief description of each function is included.

The protocol is presented in Figure 7. The table lists each action taken by host u, the action's precondition, and the action's effect, given the satisfaction of the precondition. There are two types of actions in the system. The first column of the figure shows actions that are triggered by a change in the local state at host u. The second column lists actions that are triggered by the arrival of the message at host u. Each of the actions in the latter group have the form GET MESSAGE. For each of these, there is a corresponding SEND MESSAGE. For example, GET NEIGHBORHELLO at host u is coupled with a SEND NEIGHBORHELLO at another host. The figure shows only the protocol executed at a single host, u, in the system. Each host in the network has its own instance of the actions shown.

Our implementation of the group membership maintenance protocol is discussed in the next section.

4 IMPLEMENTATION

The implementation of the protocol is written entirely in Java. The package's main component is the GroupMember object, which contains several threads that control communication between the hosts in the network. Each different type of communication is handled by a different Java thread. These threads coordinate with each other through their owner object, the GroupMember. As required by the algorithm, this communication includes beaconing (using a multicast) a hello message, listening for other hosts' hello mes-

State Variables	
id	:node identifier
gid	:group identifier
xy	:node location constantly updated by
	some external mechanism
au	:group transaction sequence number
π	:group member list
ξ	: the set of newly discovered leaders
П	:group map containing all members' locations
	(empty except for the leader)
Θ	: the set of merging contacts, all of which
	are leaders of other groups
	(empty except for leaders)
UPdateTintiener for periodic location update	
GreetingT:timer for periodic neighbor discovery	

Actions triggered by changes in the local state
NeighborGreetings (u)
Precondition:
GreetingTimer expires
Effect:
reset GreetingTimer;
NeighborBroadcast NeighborHello $(u, gid);$
$\operatorname{LocationUpdate}(u)$
Precondition:
$UpdateTimer$ expires or ξ changes; Effect:
reset UpdateTimer;
SEND INFORMLEADER (u,xy,ξ) to gid;
$\mathrm{Merge}(u)$
Precondition:
u is the leader;
Θ is not empty;
Effect:
add u's members to a new map $(\Pi_{new} = \Pi);$
add u's members to a new list $(\pi_{new} = \pi)$; for each v in Θ
Send MergingRequest (u, Π) to v
endfor
for each v in Θ
if Get MergingACK (v, τ_v, Π_v)
update group map $(\Pi_{new} = \Pi_{new} + \Pi_v);$
update group member list $(\pi_{new} = \pi_{new} \cup \{\Pi_v\}$
store τ_v ;
endif else if C_{FT} MEDGINGNACK(a)
else if GET MERGINGNACK (v) remove v from Θ ;
endif
endfor
if Θ is not empty
set τ to the max of all τ_v received;
for each v in Θ
SEND MCOMMIT $(\pi_{new}, gid, \tau_v, \tau_{new})$ to v ;
endfor
for each w in π
SEND MERGE $(\pi_{new}, gid, \tau_{new})$ to w ; endfor
empty Θ ;
endif
update group member list $(\pi = \pi_{new});$
update group map $(\Pi = \Pi_{new});$
Partition(u)
Precondition:
u is the leader;
partition predicted based on location updates;
Effect:
$\Psi = GeneratePartitions(\Pi, P);$
for each $\langle \Pi_{new}, \pi_{new}, gid_{new} \rangle$ in Ψ
for each w in π_{new}
SEND PARTITION($\Pi_{new}, \pi_{new}, gid_{new}, \tau$) to w ; endfor
ondfor
empty Ψ ; 9
L U /

```
Actions triggered by the arrival of a message
    Get NeighborHello(v, gid)
       Precondition:
           true;
       Effect:
           update(\xi, gid);
    Get InformLeader(v, xy', \xi')
       Precondition:
           u is the leader;
       Effect:
           update(\Theta, \xi');
           update(\Pi, v, xy');
   Get MergingRequest(v, \Pi')
       Precondition:
           true;
       Effect:
           if MergeSafe(\Pi, \Pi', P)
               SEND MERGINGACK(u, \tau, \Pi) to v
               empty \Theta;
               update safety condition P;
           else
               SEND MERGINGNACK(u) to v;
           endif
   Get MCommit(\pi_{new}, gid_{new}, \tau_u, \tau_{new})
       Precondition:
           u is the leader:
           transaction numbers match (\tau == \tau_u);
_{v}});
       Effect:
           ClearOldChannels();
           for each w in \pi
               SEND MERGE(\pi_{new}, gid_{new}, \tau_{new}) to w;
           endfor
           update group id (gid = gid');
           update transaction sequence (\tau = \tau_{new});
           update group member list (\pi = \pi_{new});
           empty \Pi;
    Get Merge(\pi_{new}, gid_{new}, \tau_{new})
       Precondition:
           true
       Effect:
           ClearOldChannels();
           update group id (gid = gid_{new});
           update transaction sequence (\tau = \tau_{new});
           update group member list (\pi = \pi_{new});
    Get Partition(\Pi_{new}, \pi_{new}, gid_{new}, \tau_{new})
       Precondition:
           true;
       Effect:
           ClearOldChannels();
           update group id (gid = gid_{new});
           update transaction sequence (\tau = \tau_{new});
           update group list (\pi = \pi_{new});
           \mathbf{if}\; u == gid
               update group map (\Pi = \Pi_{new});
           endif
```

sages, forwarding discovery information to the group leader, responding to merging and partitioning instructions, and updating the group leader with current location information. Group leaders carry the additional responsibilities of listening to their group members, communicating with other nearby group leaders, and periodically calculating the group's safety.

The group membership package presupposes ad hoc routing with multicast support to be running on every host participating in the network. Therefore many of the messages discussed above are routed through other hosts in the network. As such, the leader of a group need not be directly connected to every member of the group.

The interface to the group membership protocol builds on the EventObject and EventListener classes in the Java language. An application running on a host that uses the group membership package to participate in groups in the network simply creates a GroupMember object. It then registers as a listener to GroupChangedEvents generated by its GroupMember object. When a new group configuration arises, the group membership package generates a GroupChangedEvent that is passed to all registered listeners. The application can take further actions, based on the implementation of this listener.

The GroupMember interface allows the user to specify the parameters needed for safe distance calculation. For example, the creator of the GroupMember can specify the host's maximum speed and its communication range. In addition to parameters for safe distance, the GroupMember creator also specifies the frequency of the hello beacon and the frequency of the group update messages to be sent to the leader.

While the implementation of the algorithm was a straightforward exercise in the use of Java threads and socket programming, some differences worth noting cause the implementation to vary from the examples presented in the previous sections. As presented, the protocol assumes that application level messages and the group membership protocol messages are sent on the same channel. As indicated in the discussion on merging and partitioning, ensuring that messages are received in a FIFO order and that application messages are sent and received in the same group configuration requires some additional work. The example presented in the previous section used flush messages and configuration numbers to accomplish this. The implementation, however, attempts to separate as much as possible the group discovery and maintenance from the application level and therefore leaves the flush messages and configuration numbers presented as part of the example protocol to the particular application. This separation allows each application to choose its own mechanism for ensuring atomicity. Applications with weak consistency requirements may use the group membership package without any atomicity guarantees.

Another concern addressed in the design was the clean separation between the group membership package and the application. By building on a model already integral to the Java language, the simple interface requires only that the application programmer understand the Java event model to successfully use the package. The simple interface composed of a single type of listener and a single type of event provides the desired ease of understanding. Figure 8 shows the public interface of the GroupMember object. The constructor accepts parameters for the safe distance calculation. With a handle to the GroupMember object, the programmer can start, stop, pause, and resume the GroupMember object. These methods affect the running of the threads that the GroupMember object uses for communication. The programmer can also add and remove a GroupChangedListener. The two final methods are not used often by the application programmer as they are used by other packages necessary for the group membership protocol to function properly. The first method allows a location generating package (e.g., a GPS monitor) to update the physical location of the host. The second method allows the GroupMember to respond to beacon events that are generated by a separate beaconing package. These beacons are the multicast hello messages discussed previously. Figure 9 shows an example usage of the group membership package.

As indicated in the previous sections, this protocol was developed because the LIME middleware requires the ability to transparently and consistently reconstruct the shared tuple space to reflect the physical mobility inherent in ad hoc networks. The LIME middleware as originally released requires a mobile agent or host to explicitly announce its intention to engage or disengage from a group. The integration of this protocol with the LIME middleware transforms the processes of engagement and disengagement into transparent reconciliations of LIME information when agents or hosts move in the network thereby changing their status with respect to the protocol's safety requirements. In such a way, we are able to implement a mobility-aware version of LIME.

Because the group membership package is completely independent of LIME or any other application that may use it, changes to the package do not affect LIME, as long as the changes to the package do not affect its interface. This allows for future 'pluggable' versions of the group membership package to replace the current version. One can envision an implementation in which the safe distance is based on something more complex than physical location.

Figure 8: The Public Interface of the Group Membership Package

```
// The test class monitors the changes to a particular group member's group
// An instance of this class runs on each participating host
public class Test implements GroupChangedListener {
      // keep a handle to the group member object
      private GroupMember g;
      // integer count of the number of changes that have occurred
      private int changes = 0;
      public Test(GroupMember g) {
            this.g = g;
            // make this object a listener for events generated by the package
            g.addGroupChangedListener(this);
      }
      // this method is required by the GroupChangedListener interface
      // it is called when a new GroupChangedEvent occurs
      public void groupChanged(GroupChangedEvent gce) {
            // log the receipt of the change
            changes++;
            System.out.println(''Change: '' + changes);
      public static void main(String[] args) {
            // create a new GroupMember object for this host
            GroupMember g = new GroupMember(InetAddress.getLocalHost(),
                                            new Location(0.0), 1000, 3, 0, 100, 0);
            // create an instance of the Test class to monitor the GroupMember
            Test t = new Test(g);
            // start the GroupMember
            g.start();
      }
}
```

Figure 9: An Example Use of the Group Membersip Package

5 SAFE DISTANCE ANALYSIS

The key feature of our algorithm is the use of location information and safe distance in the group membership management. The leader of a group frequently checks the members' locations to make sure that only those that are guaranteed to stay connected with the group for at least t+t' more units of time remain in the group, where t is the time specified by the application layer and t' is the time bound for configuration changes. The combination of t and t' determines the safe distance for a specific operation, which could be the merging operation, the partitioning operation, or any other group operations specified by the application. Let's assume that t_d is the maximum delay between the time a control message is issued and the time it is received and processed, i.e., the sum of the maximum network delay and the maximum process queuing delays both at the sender and the receiver. For convenience, we refer to t_d as the network delay. In the case of splitting, the maximum time it takes for a group to be partitioned successfully is twice the network delay.

If the leader continuously monitors the group configuration and all member locations are up to date, then mobility-induced unannounced disconnection can be caught in advance and dealt with successfully by requiring $t' > 2 * t_d$. Yet, the leader's information about members' locations is always a little bit out of date. If members sample and report their locations every t_u units of time, the location information the leader has about a member could be outdated by time $t_u + t_d$. Taking this into consideration, the reserved time T must be greater than $t_u + t_d + 2 * t_d = t_u + 3t_d$. Whether or not we can use $d_r = R - 2V_{max}(t_u + 3t_d)$ as the safe distance for partitioning depends on the requirement for merging. Because we do not allow a merging process to be aborted once committed, the computation of safe distance for partitioning also needs to account for the time associated with the merging process. Consider the following scenario: right before a commit in a merging process, the group configuration is safe using safe distance d_r ; right after the commit, a leader might discover that its group is no longer safe, and a partion process needs to be carried out immediately. However, the merging process hasn't finished. This is not acceptable. Taking into account that the two-phase merging process needs at most an execution time of $4t_d$ (4 messages), and the configuration needs to be safe right after merging, the total reserved time for both merging and partitioning needs to be $t_u + 3t_d + 4t_d = t_u + 7t_d$. In other words, the safe distance for both merging and partitioning is

$$d_s = R - 2V_{max}(t_u + 7t_d) \tag{2}$$

Using the same distance for merging and partitioning introduces the problem of 'shuttle nodes', i.e., if a node is moving in and out the safe boundary, merges and partitions occur repeatedly. To avoid this, one can further tighten the safe distance for merging, creating a 'buffer zone', and thus reducing the probability of shuttling.

Our algorithm also requires V_{max} to be no greater than V_{adm} , i.e., the maximum admissible speed for the specific wireless network system the mobile hosts are using. Most wireless network systems (e.g. DECT, GSM, PCS, ETACS) have a maximum admissible speed [20]. When a mobile node is moving too fast, it simply becomes invisible to the network. For GSM and PCS, V_{adm} is about 50m/s; for DECT microcellular system, V_{adm} is about 11m/s. Without the condition for $V_{max} \leq V_{adm}$, a speed change from $V \leq V_{adm}$ to $V > V_{adm}$ creates an unannounced disconnection. Speed monitoring would be needed to prevent this kind of unannounced disconnection from happening.

Figure 10 illustrates the relation between the safe distance r and the maximum admissible network delay t_d with reasonable values of R = 150m, $V_{max} = 10m/s$ and location reporting frequency of 1 Hz ($t_u = 1s$). It shows that as the delay bound increases, the safe distance decreases.

Figure 11 shows the relation between the safe distance threshold, the upper bound on speed, and the network delay bound. The region above the top curve corresponds to $d_s < 0$. In this parameter space we cannot

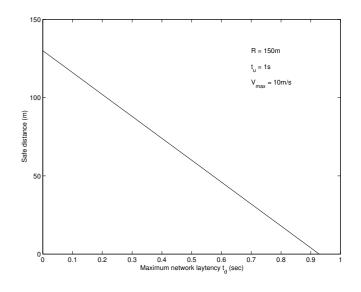


Figure 10: Safe distance vs. network delay

provide any consistency guarantees for a group containing more than one member. On the other hand, if a mobile system's network delay bound and maximum speed bound fall into the region below the $(d_s = 90m)$ curve, we could provide the group view consistency guarantee by using 90m as maximum safe distance.

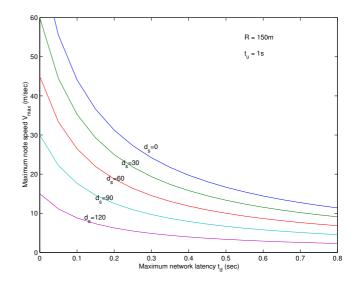


Figure 11: Relation between safe distance, speed bound and delay bound

Choosing the proper safe-distance is key to the protocol. A choice that is not conservative enough might endanger the correctness of the group membership service. A choice that is too conservative might cause the groups to be too small to be useful for some applications, or smaller than necessary. One must strike a delicate balance between these conflicting choices to make the group membership service as useful as it can be.

6 DISCUSSION

Our partitionable group membership specification is stronger than traditional ones in that it not only requires availability during partition, but also emphasize consistency during partition. Previous work in group membership either admits inconsistency during the partition, or reduces availability during partition.

On the other hand, the strong properties required by our partitionable group membership specification make it impossible to implement in traditional asynchronous system models. Key to our solution to the strong partitionable group membership problem is the notion of safe distance and the corresponding notion of a logical connectivity graph. Given information about physical properties of the mobile system, we are able to predicate certain behavior of the system. In turn, we are able to achieve the strong consistency required by the group membership service.

At present, our algorithm makes the assumption that all mobile nodes in the system have a known maximum speed. Unbounded speed is another possible source of unannounced disconnection. Low speed is a requirement for most wireless networks. In systems involving mobile nodes that can control their own velocity, e.g., cars and planes, a safe relative velocity threshold can be used in the decision of merging and splitting. Of course, in such cases we would have to assume a maximum acceleration for the mobile nodes in order to make disconnection predictions possible.

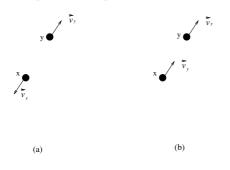


Figure 12: Contribution of velocity information

Our membership service can be further refined when velocity information about each mobile host is available. For example, let's consider cases (a) and (b) of Figure 12. In case (a), hosts x and y are moving away from each other, while in (b), they are moving in the same direction. Clearly, x and y are less likely to disconnect in the latter case than in the former. Translating this into the language of safe distance, the maximum safe distance between x and y is greater in case (b) than in case (a). In the current algorithm, as we assume the velocity information is not available. Since we cannot differentiate cases (a) and (b), we have to consider the worst case movement scenario for each pair of hosts, i.e., they may be moving away from each other at the maximum relative speed at any point of time. When velocity information is available, the safe distance threshold between hosts x and y (in Figure 12) can change dynamically according to the formula:

$$R - |\vec{v}_x - \vec{v}_y| \cdot t - |\vec{a}_{max} \cdot t^2| \tag{3}$$

where \vec{a}_{max} is the maximum acceleration for all hosts and t is the time needed for a group operation already in progress to finish. Simple changes to our algorithm allow us to use the velocity information: (1) each host includes its velocity information in hello messages and location-update messages, and (2) the safe distance is computed using Equation (3) with $t = t_u + 7t_d$. The rest of the algorithm remains unchanged.

Although only safe physical distance is employed in our protocol to avoid unannounced disconnection, other physical attributes can also be used to determine safety. For instance, if link failure is predictable through monitoring the bandwidth or transmission power change between two nodes, a similar group membership protocol can be built by exploiting similar concepts, e.g., 'safe bandwidth' or 'safe power level' etc.

We assume each mobile host has knowledge of its own location. This is made possible by the availability of positioning systems such as GPS. Yet locationing systems are not always accurate. For simplicity we did not consider this in our safe distance analysis. One can always factor data precision and sample frequency of a location system into the safe distance and make the service more robust.

The correctness of our algorithm relies on the assumption that the network has a delay bound. At this moment, we are not aware of any ad hoc routing protocols which can provide a good delay bound. Yet, it is conceivable that a routing protocol with good delay bound for prioritized group control messages is possible by restricting group size and using location information. An alternative approach is to augment the merging criterion with a maximum group size or even some group spatial configuration condition. By doing this, it may be possible to have the delay bound assumption met with high probability.

7 CONCLUSION

The motivation for this work rests with our desire to provide data consistency in applications that execute over ad hoc networks. Yet, maintaining a consistent view of the global state in a distributed network is difficult in general and essentially impossible in the presence of unannounced disconnections. In ad hoc mobile systems, mobility-induced unannounced disconnection occurs frequently, as part of the normal operation of the network. This makes the development of fault-tolerant systems on top of ad hoc networks very challenging. Our goal of assisting software developers in their efforts to design and build reliable mobile applications leads us to define a new partitionable group membership service with strong consistency requirements. We have also presented a strategy and an algorithm to implement the service, given appropriate system assumptions. The novel feature of the algorithm is its ability to create the illusion of announced disconnection. By using location and mobility information about the mobile hosts in the region, the membership service is able to guarantee to the application layer a reliable message delivery service to group members in the presence of mobility-induced unannounced disconnection, given appropriate system assumptions. This approach represents a new direction in fault-tolerant distributed computing, one that factors into protocols information about mobility and space. This work also provides a practical solution to masking mobility induced unannounced disconnections in ad hoc mobile systems.

ACKNOWLEDGEMENTS

This research was supported in part by the National Science Foundation under Grant No. CCR-9970939. Any opinions, findings, and conclusions or recommendations expressed in this paper are those of the authors and do not necessarily reflect the views of the National Science Foundation. The authors wish to thank Ali Hazemi and Amy Murphy for helpful discussions during the development of these algorithms. A preliminary report on this work appeared in *Proceedings of the 23rd International Conference on Software Engineering (ICSE'01)*, May 2001 [22].

REFERENCES

- Y. Amir, D. Dolev, S. Kramer, and D. Malki. Transis: A communication subsystem for high availability. In *FTCS-22: 22nd International Sympo*sium on Fault Tolerant Computing, pages 76–84, Boston, Massachusetts, 1992. IEEE Computer Society Press.
- [2] Y. Amir, L. E. Moser, P. M. Melliar-Smith, D. A. Agarwal, and P. Ciarfella. The Totem single-ring ordering and membership protocol. ACM Transactions on Computer Systems, 13(4):311–342, 1995.
- [3] E. Anceaume, B. Charron-Bost, P. Minet, and S. Toueg. On the formal specification of group membership services. Technical Report TR95-1534, 25, 1995.
- [4] O. Babaoglu, R. Davoli, and A. Montresor. Group

Communication in Partitionable Systems: Specification and Algorithms. *IEEE Transactions on Software Engineering*, 27(4):308–336, April 2001.

- [5] O. Babaoglun, R. Davoli, and A. Montresor. Group communication in partitionable systems: Specification and algorithms. *IEEE Transaction on Soft*ware Engineering, 27(4):308–336, April 2001.
- [6] K. P. Birman. The process group approach to reliable distributed computing. *Communications of* the ACM, 36(12):37–53, December 1993.
- [7] T. D. Chandra, V. Hadzilacos, S. Toueg, and B. Charron-Bost. On the impossibility of group membership. In *Proceedings of the 15th Annual ACM Symposium on Principles of Distributed Computing (PODC'96)*, pages 322–330, New York, USA, 1996. ACM.
- [8] G. Chockler, I. Keidar, and R. Vitenberg. Group communication specifications: A comprehensive study. ACM Computing Survey, 33(4):427–469, December 2001.
- [9] F. Cristian. Reaching agreement on processorgroup membership in synchronous distributed systems. *Distributed Computing*, 4(4):175–188, 1991.
- [10] F. Cristian. Group, majority, and strict agreement in timed asynchronous distributed systems. In Proceedings of the Twenty-Sixth International Symposium on Fault-Tolerant Computing, pages 178–189, Washington, 25–27 1996. IEEE.
- [11] F. Cristian. Synchronous and asynchronous group communication. Communications of the ACM, 39(4):88–97, 1996.
- [12] F. Cristian and C. Fetzer. The timed asynchronous system model. Technical Report CS97519, UCSD, January 1997.
- [13] D. Dolev, D. Malki, and R. Strong. A Framework for Partitionable Membership Service. Technical Report CS95-4. The Hebrew University of Jerusalem.
- [14] D. Dolev, D. Malki, and R. Strong. An asynchronous membership protocol that tolerates partitions. TR 6, Institute of Computer Science, The Hebrew University of Jerusalem, 1994.
- [15] D. Dolev, D. Malki, and R. Strong. A framework for partitionable membership service. In Proceedings of the 15th ACM Symposium on Principles of Distributed Computing, May 1996.

- [16] P. D. Ezhilchelvan, R. A. Macedo, and S. K. Shrivastava. Newtop: A fault-tolerant group communication protocol. In *International Conference* on Distributed Computing Systems, pages 296–306, 1995.
- [17] A. Fekete, N. Lynch, and A. Shvartsman. Specifying and using a partitionable group communication service. ACM Transactions on Computer Systems, 19(2):171–216, 2001.
- [18] M. J. Fischer, N. A. Lynch, and M. S. Paterson. Impossibility of Distributed Consensus with One Faulty Process. *Journal of ACM*, 32(2):374–382, 1985.
- [19] L. E. Moser, P. M. Melliar-Smith, D. A. Agarwal, R. K. Budhia, and Colleen A. Lingley-Papadopoulos. Totem: A fault-tolerant multicast group communication system. *Communications of* the ACM, 39(4):54–63, 1996.
- [20] R. Prakash and R. Baldoni. Architecture for Group Communication in Mobile Systems. In Proc. of the IEEE Symposium on Reliable Distributed Systems (SRDS), pages 235–242, October 1998.
- [21] A. Ricciardi and K. Birman. Process Membership in Asynchronous Environments. Tr93-1328, Cornell University, Department of Computer Science, February 1993.
- [22] G.-C. Roman, Q. Huang, and A. Hazemi. Consistent Group Membership in Ad Hoc Networks. In Proc. of the 23rd Int. Conf. on Software Engineering (ICSE), May 2001.
- [23] R. van Renesse, K.P. Birman, and S. Maffeis. Horus, a flexible Group Communication System. *Communications of the ACM*, 39(4):76–83, April 1996.